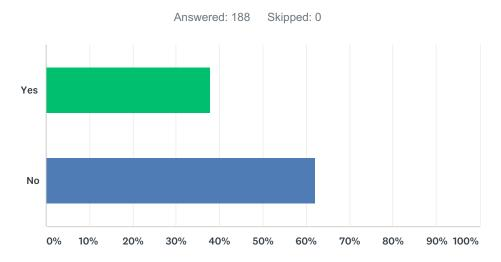
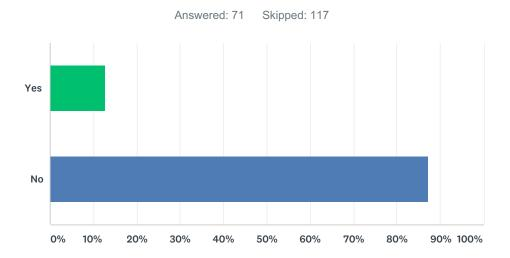
Q1 Do you have an open fireplace, wood/pellet burning appliance, or wood furnace in your home? If you answer "no" to this question, you will be directed to a new page.



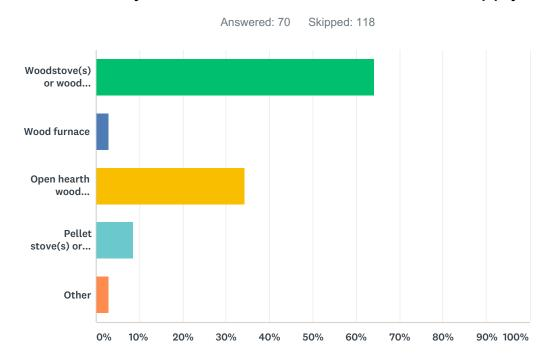
| ANSWER CHOICES | RESPONSES | |
|----------------|-----------|-----|
| Yes | 37.77% | 71 |
| No | 62.23% | 117 |
| TOTAL | | 188 |

Q2 Is a fireplace, wood/pellet burning appliance or wood furnace the main source of heat for your home?



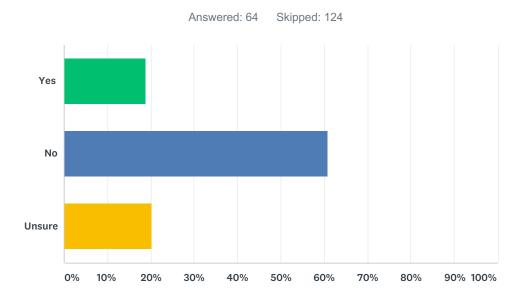
| ANSWER CHOICES | RESPONSES | |
|----------------|-----------|----|
| Yes | 12.68% | 9 |
| No | 87.32% | 62 |
| TOTAL | | 71 |

Q3 What type of fireplace or wood/pellet burning appliance(s) do you have in your home? Please check all that apply.



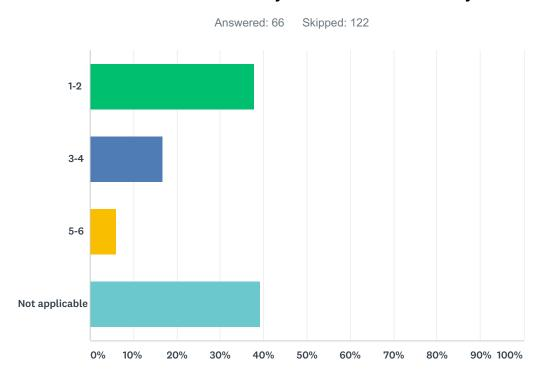
| ANSWER CHOICES | RESPONSES | |
|---|-----------|----|
| Woodstove(s) or wood fireplace inserts(s) | 64.29% | 45 |
| Wood furnace | 2.86% | 2 |
| Open hearth wood fireplace(s) | 34.29% | 24 |
| Pellet stove(s) or pellet insert(s) | 8.57% | 6 |
| Other | 2.86% | 2 |
| Total Respondents: 70 | | |

Q4 If you have a woodstove, fireplace insert, pellet stove, or wood furnace, that you use, are there any that are not CSA-EPA certified?



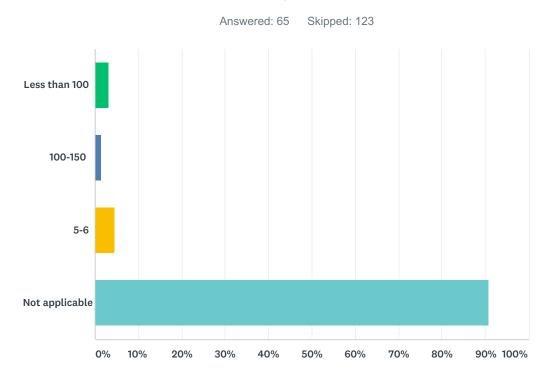
| ANSWER CHOICES | RESPONSES | |
|----------------|-----------|----|
| Yes | 18.75% | 12 |
| No | 60.94% | 39 |
| Unsure | 20.31% | 13 |
| TOTAL | | 64 |

Q5 If you heat with wood, how many cords of wood do you use per year?



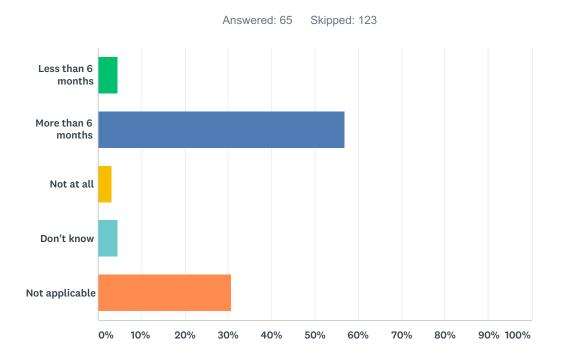
| ANSWER CHOICES | RESPONSES | |
|----------------|-----------|----|
| 1-2 | 37.88% | 25 |
| 3-4 | 16.67% | 11 |
| 5-6 | 6.06% | 4 |
| Not applicable | 39.39% | 26 |
| TOTAL | | 66 |

Q6 If you heat with pellets, how many bags of pellets (20 Kg) do you use per year?



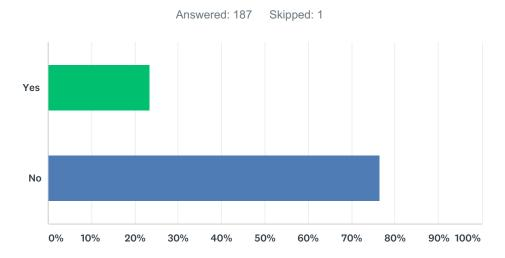
| ANSWER CHOICES | RESPONSES | |
|----------------|-----------|----|
| Less than 100 | 3.08% | 2 |
| 100-150 | 1.54% | 1 |
| 5-6 | 4.62% | 3 |
| Not applicable | 90.77% | 59 |
| TOTAL | | 65 |

Q7 If you heat with firewood, how long do you season (dry) your wood for?



| ANSWER CHOICES | RESPONSES | |
|--------------------|-----------|----|
| Less than 6 months | 4.62% | 3 |
| More than 6 months | 56.92% | 37 |
| Not at all | 3.08% | 2 |
| Don't know | 4.62% | 3 |
| Not applicable | 30.77% | 20 |
| TOTAL | | 65 |

Q8 Is wood burning smoke an issue in your neighbourhood?



| ANSWER CHOICES | RESPONSES | |
|----------------|-----------|-----|
| Yes | 23.53% | 44 |
| No | 76.47% | 143 |
| TOTAL | | 187 |

Q9 Please provide us with your postal code so that we can verify your approximate location (required).

Answered: 187 Skipped: 1

| ANSWER CHOICES | RESPONSES | |
|-----------------|-----------|-----|
| Name | 0.00% | 0 |
| Company | 0.00% | 0 |
| Address | 0.00% | 0 |
| Address 2 | 0.00% | 0 |
| City/Town | 0.00% | 0 |
| State/Province | 0.00% | 0 |
| ZIP/Postal Code | 100.00% | 187 |
| Country | 0.00% | 0 |
| Email Address | 0.00% | 0 |
| Phone Number | 0.00% | 0 |

Q10 Please provide us with your email address or phone number to indicate you would like to enter the contest for the gift hamper.

Answered: 167 Skipped: 21

| ANSWER CHOICES | RESPONSES | |
|-----------------|-----------|-----|
| Name | 0.00% | 0 |
| Company | 0.00% | 0 |
| Address | 0.00% | 0 |
| Address 2 | 0.00% | 0 |
| City/Town | 0.00% | 0 |
| State/Province | 0.00% | 0 |
| ZIP/Postal Code | 0.00% | 0 |
| Country | 0.00% | 0 |
| Email Address | 66.47% | 111 |
| Phone Number | 80.24% | 134 |